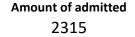
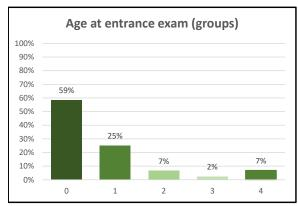
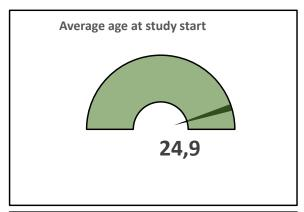
## Profile of one school year

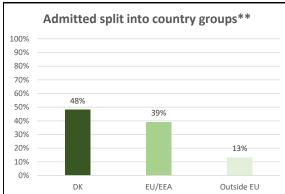
Whole MSC programmes, 2022

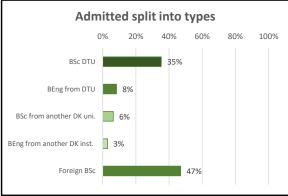


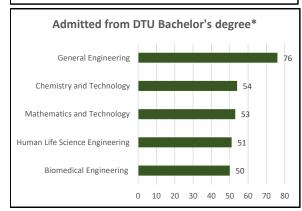


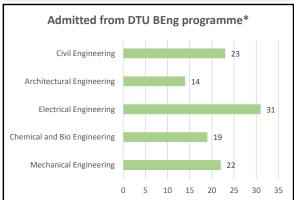












This profile contains descriptive statistics about the various years of admission to the master's degree in technical science. The purpose of the profile is to describe some of the newly admitted characteristics in terms of their educational, geographical and age background. The numerical material in this profile is based on the information that DTU registers about the students which is used in processing their application for admission.

\*For the main programme, the top 5 in the given year are shown

## The period 2018-2022 MSc programmes

Admitted Whole MSC programmes

	2018	2019	2020	2021	2022
Amount (N)	1.752	2.013	2.184	2.570	2.315
Percentage	-	13%	8%	15%	-11%



